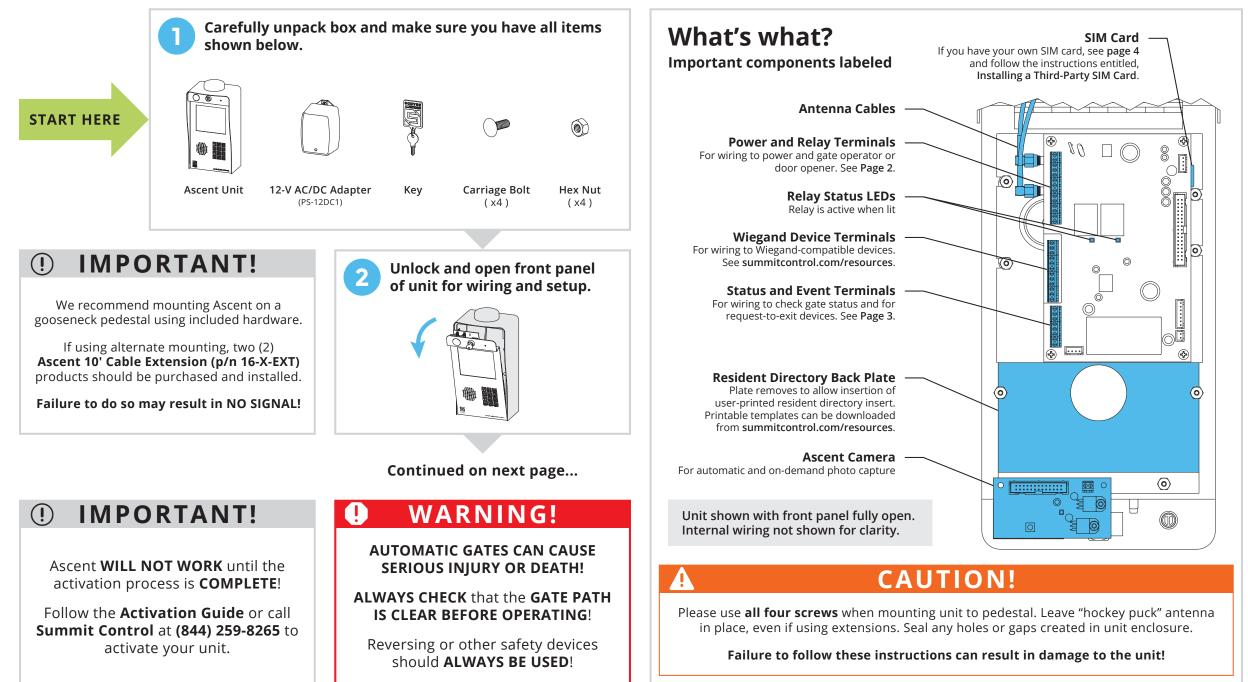
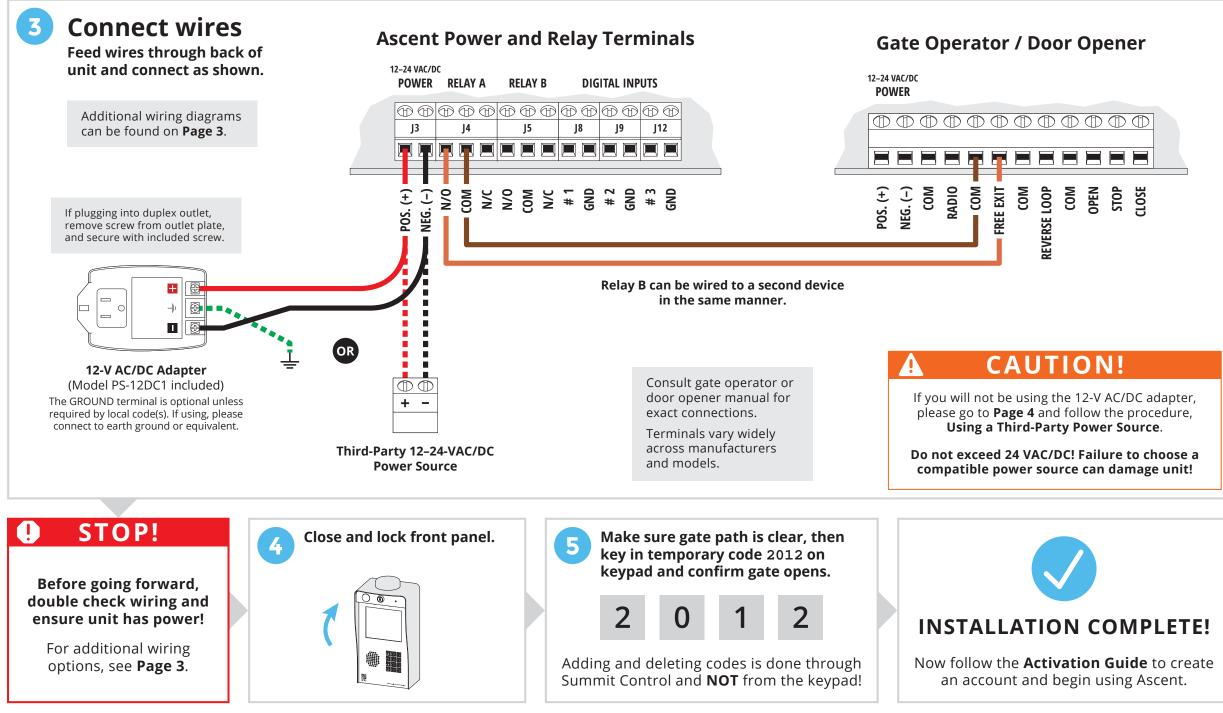
SECURITY ASCENTX² QUICK START GUIDE

Model 16-X2

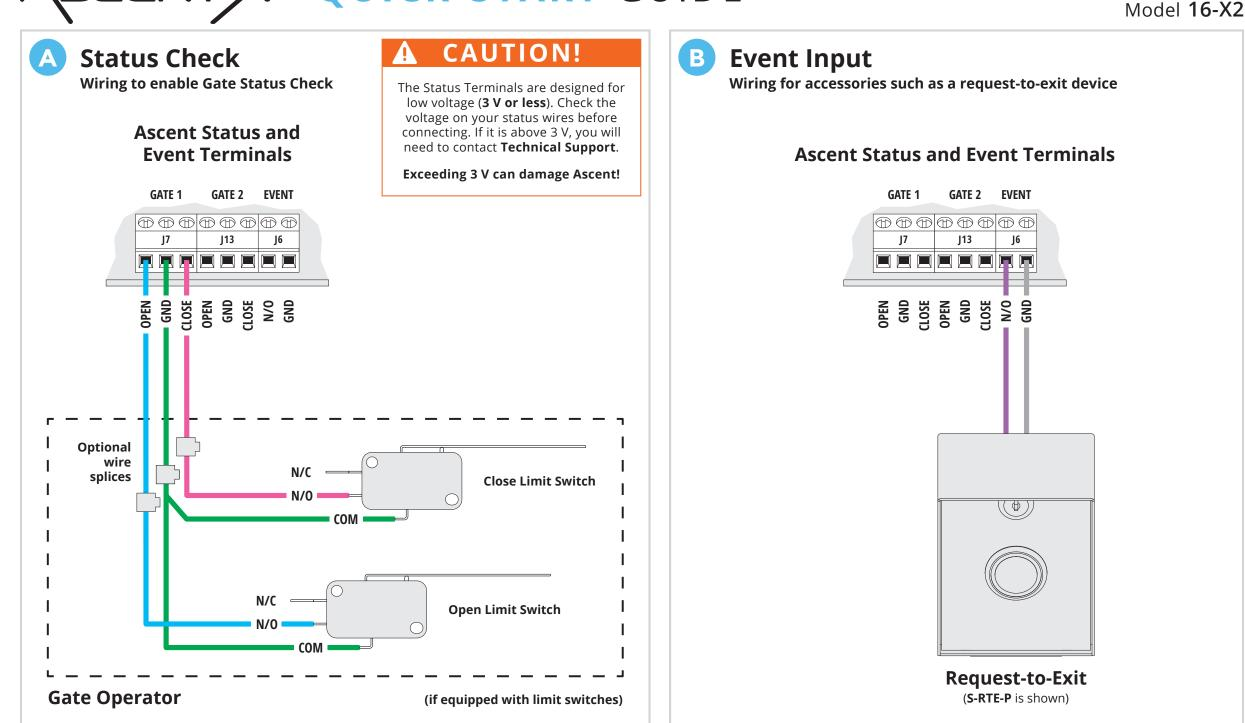


ASCENTX² QUICK START GUIDE

2 of 4



ASCENTX² QUICK START GUIDE





Model 16-X2

	! IMPORTANT!	3a Connect wires to unit as shown in	A CAUTION!
Using a Third-Party Power Source (Optional)	If you would like to use a third-party power source, such as solar, verify that it conforms to the following specs:	Step 3.	Double check that you've wired from positive on Ascent to positive on your power source and negative on Ascent to negative on your power source. Reverse polarity can damage Ascent!
	Input12-24 VAC/DC no more than 10% beyond this rangeCurrent Drawless than 190 mA @ 12 VDC less than 160 mA @ 24 VDC	3b Connect wires to your power source, making sure you connect positive to positive and negative to negative.	
	Push existing SIM card in until it unlocks with "click" sound.	2 Remove existing SIM card and locate new SIM card.	3 Insert new SIM card until it locks in place with "click" sound.
Installing a Third-Party SIM Card (Optional)			



Call **(844) 259-8265** Email **support@summitcontrol.com** We are available **Mon-Fri** / **8am-5pm Central**

